

Single Orifice Air Release Valve

Single orifice air release valve is commonly installed in high points of the pipeline, and used for exhausting the compressed air in pipeline system. These are essential for water hammer protection and pipeline efficiency. Trapped air pocket created from dissolved air in water or entered through mechanical equipment, can reduce pipeline capacity up to 5-10% if not properly exhausted. Air valve will open whenever air pockets accumulate in the valve, removing it from the pipeline system.

Features:

- High strength ductile iron body is used for reducing the weight and improving the valve's long-term durability.
- Simple mechanism with lever and float.
- The float and internal mechanism are made of SS304 for extended service life.
- All iron parts are coated inside & outside with fusion bonded epoxy for corrosion resistance as per AWWA C550.
- Male connection can easily be connected to isolated valves, no need for further nipples.
- End connection can be BSPT or NPT thread.



Service Field:

Clean water system

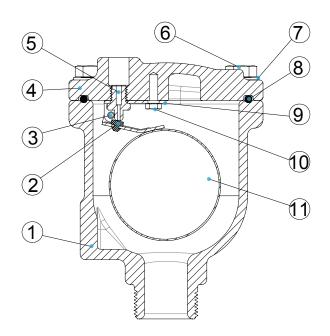
Technical Data:

Size Range:	1/2" – 1"
Pressure Rating:	200 psi / 300 psi
Working Temperature:	-10°C - 80°C
End Connection:	NPT Male

◆VAHN-TECH International Inc. reserves the right to change the technical data without prior notice.



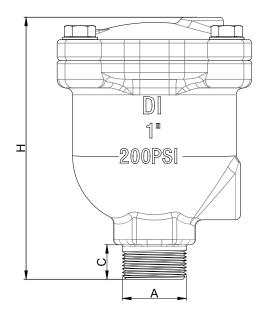
Single Orifice Air Release Valves (1/2" - 1")



Parts List & Materials

Part Name	Material	Standard
Body	Ductile Iron	ASTM A536
Seat	Rubber	EPDM
Pin	Stainless Steel	SS304
Bonnet	Ductile Iron	ASTM A536
Small Nozzle	Stainless Steel	SS304
Hexagon Bolt	Stainless Steel	SS304
Washer	Stainless Steel	SS304
O-Ring	Rubber	NBR
Support Plate	Stainless Steel	SS304
Hexagon Bolt	Stainless Steel	SS304
Float	Stainless Steel	SS304
	Body Seat Pin Bonnet Small Nozzle Hexagon Bolt Washer O-Ring Support Plate Hexagon Bolt	BodyDuctile IronSeatRubberPinStainless SteelBonnetDuctile IronSmall NozzleStainless SteelHexagon BoltStainless SteelO-RingRubberSupport PlateStainless SteelHexagon BoltStainless Steel

Main Dimensions



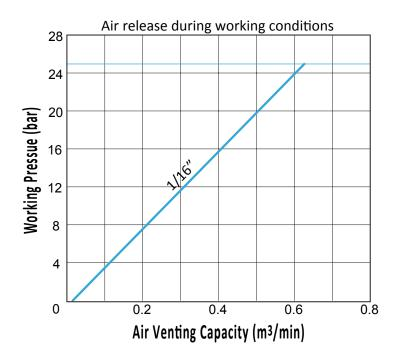
			Unit: inch
NPS	Α	С	н
1/2"	G ½″	³ /4"	6
³ /4"	G ³/4"	³ /4″	6
1"	G 1″	³ /4″	6

			Unit: mm
DN	А	с	н
15	G ½″	19	150
20	G ³/4″	19	150
25	G 1″	19	150

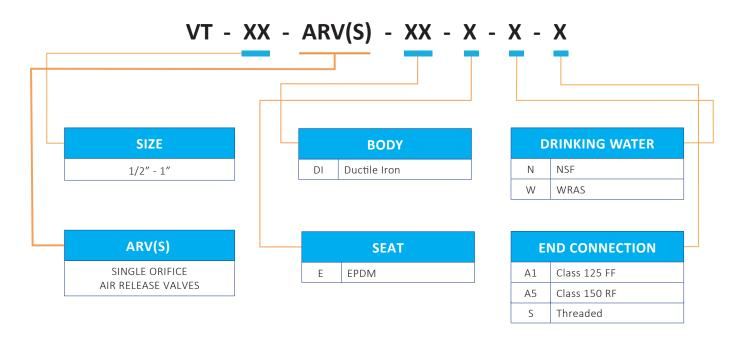
♦VAHN-TECH International Inc. reserves the right to change the technical data without prior notice.



Flow Performance



PRODUCT SELECTION



VAHN-TECH International Inc.

10-755 Queensway East, Mississauga, Ontario L4Y 4C5, Canada Tel.: +1 416 342 0001 E-mail: info@vahn-tech.com

www.vahn-tech.com